EASY – Entrepreneurial And Skilful Youth





EVALUATION QUESTIONNAIRES

WANTS and NEEDS



For the questionnaire WANTS and NEEDS in the framework of the project the EASY – ERASMUS + I used the Czech Web page www.survio.com_, through which it is possible to create an online questionnaire, with the ability to generate data in the final report, which is annexed to this evaluation.

The questionnaire was full filled by the pupils of our secondary school of the protection of persons and property on 17. – 25. 1. 2016, and totally corresponded to it 86 pupils from Karviná, Ostrava and Zlín.

Here are the responses of pupils, including the percentage of and comments:

1) You live in:

Answers	Respondents	
the city	54	62.8%
small community	23	26.7%
out of the country	9	10.5%

The cities where the school branches are located have more than 55 000 inhabitants. Karviná has 57 000, Zlín has 75000 and Ostrava is the third largest city in the Czech Republic and has more than 300 000 inhabitants. The majority of respondents who attend our school live in cities where the school is located, it is about 62.8%, at the same time 26.7% of the pupils live in small community and only 10,5% of respondents live out of the country.

2) Your age is:

Answers	Respondents	
under 15	0	0%
15-17	54	62.8%
18 – 20	32	37.2%
21-24	0	0%
25-30	0	0%

In the framework of the questionnaire pupils of the 1st -4th years answered, i.e. pupils between the ages of 15 to 19 years. 62.8% of



respondents aged 15-17 years and 37.2% of the respondents aged 18-20 years.

3) Your first language is:

Answers	Respondents	
English	11	12.8%
French	0	0%
European language	73	84.9%
another language	2	2.3%

12.8% of the respondents have the native language, English. The largest number of respondents uses the European language, mainly Czech, and 2.3% of the respondents use language. Primarily, it is Vietnamese.

4) You are:

Answers	Respondents	
female	32	37.2%
male	54	62.8%

54 respondents out 86 people were males, who make 62.8%, and the remaining 32 were females, which make up 37.2%.

5) You have completed (any circle that applied):

Answers	Respondents	
some high school	27	31.4%
high school diploma	4	4.7%
some college	1	1.2%
completed college	2	2.3%
Some university	1	1.2%
completed university	3	3.5%
certificate or diploma from another institution	2	2.3%



on the job training	7	8.1%
other	50	58.1%

The questionnaire was filled by the pupils of our school who have duly completed only the compulsory education at the elementary school. As for the question about the completed, or further education, it was misunderstood by the pupils. A unique answer of 100% of the respondents should be the "other". None of them do not start or begin with other education.

In the last three issues there are yellow-marked answers from the respondents which obtained the largest share of answers.

6) What are the biggest barriers you face in achieving your career goals?

1 – probably not, 2 – don't know, 3 – probably, 4-definitely

probably need a demonstrate probably, resembles,				•
Answers	1	2	3	4
Can't decide what I want to do	34 (39.5%)	29 (33.7%)	19 (22.1%)	4 (4.7%)
Don't have the necessary 'education	15 (17.4%)	<mark>35 (40.7%)</mark>	19 (22.1%)	17 (19.8%)
Don ´t know what skills the employers want	20 (23.3%)	<mark>38 (44.2%)</mark>	14 (16.3%)	14 (16.3%)
Don 't know what my skills are	<mark>30 (34.9%)</mark>	27 (31.4%)	18 (20.9%)	11 (12.8%)
Don't know where 'to look for work	<mark>32 (37.2%)</mark>	19 (22.1%)	20 (23.3%)	15 (1 7 .4%)
Can't get hired	22 (25.6%)	<mark>39 (45.3%)</mark>	22 (25.6%)	3 (3.5%)
Don't have a resume for interview skills	22 (25.6%)	<mark>40 (46.5%)</mark>	16 (18.6%)	8 (9.3%)
Can't seem to keep the job	33 (38.4%)	29 (33.7%)	20 (23.3%)	4 (4.7%)
other	25 (29.1%)	<mark>40 (46.5%)</mark>	16 (18.6%)	5 (5.8%)

Up to 39.5% of respondents are not worried by the fact that they can 't decide what they want to do. To the question of "don 't have the



necessary education," most of the respondents (40.7%) replied that they don't know, as well as for the question "don't know what skills the employers want" - 44.2%. 34.9% of the respondents "do not fear that don't know what their skills are". 37.2% of respondents also do not fear that "don't know where 'to look for work". To the question "can't get hired" most respondents answered (45.3%) don't know, as well as for the question "don't have a resume for interview skills "- 46.5%. Up to 38.4% of respondents are not worried that they can't seem to keep the job.

7) In what areas do you feel you need the most support?

Answers	1	2	3	4
getting ready for my future	26 (30.2%)	18 (20.9%)	<mark>28 (32.6%)</mark>	14 (16.3%)
knowing myself	<mark>27 (31.4%)</mark>	22 (25.6%)	19 (22.1%)	18 (20.9%)
learning about opportunities	10 (11.6%)	28 (32.6%)	<mark>43 (50%)</mark>	5 (5.8%)
developing work-related skills	13 (15.1%)	21 (24.4%)	<mark>34 (39.5%)</mark>	18 (20.9%)
learning to make decisions, make a plan and act on them	20 (23.3%)	24 (27.9%)	<mark>32 (37.2%)</mark>	10 (11.6%)
searching for work	15 (17.4%)	25 (29.1%)	<mark>32 (37.2%)</mark>	14 (16.3%)
balancing life and work	20 (23.3%)	27 (31.4%)	<mark>31 (36.0%)</mark>	8 (9.3%)
knowing how to keep a job and stay-up-to-date	14 (16.3%)	<mark>34 (39.5%)</mark>	<mark>34 (39.5%)</mark>	4 (4.7%)
other	21 (24.4%)	30 (34.9%)	29 (33.7%)	6 (7.0%)

On the question concerning the necessary aid in certain areas respondents answered "probably", it was about 32-50% of the respondents and the areas were: getting ready for my future, learning about opportunities, developing work-related skills, learning to make decisions, make a plan and act on them, searching for work, balancing life and work. In the area of knowing how to keep a job and stay-up-to-date 39.5% of respondents probably feel the need for support and the same proportion of the respondents do not know. What concerns the area of



knowing myself, 31.4% of the respondents probably do not feel the need for support.

8) In what areas have you actually sought help?

1 – probably not, 2 – don't know, 3 – probably, 4-definitely

Answers	1	2	7	-
		2	3	4
getting ready for my future	18 (20.9%)	19 (22.1%)	<mark>33 (38.4%)</mark>	16 (18.6%)
knowing myself	16 (18.6%)	<mark>28 (32.6%)</mark>	22 (25.6%)	20 (23.3%)
learning about opportunities	15 (17.4%)	29 (33.7%)	<mark>35 (40.7%)</mark>	7 (8.1%)
developing work-related skills	14 (16.3%)	24 (27.9%)	<mark>35 (40.7%)</mark>	13 (15.1%)
learning to make decisions, make a plan and act on them	14 (16.3%)	28 (32.6%)	27 (31.4%)	17 (19.8%)
searching for work	17 (19.8%)	<mark>27 (31.4%)</mark>	25 (29.1%)	17 (19.8%)
Balancing life and work	18 (20.9%)	<mark>29 (33.7%)</mark>	27 (31.4%)	12 (14.0%)
knowing how to keep a job and stay-up-to-date	17 (19.8%)	<mark>27 (31.4%)</mark>	<mark>27 (31.4%)</mark>	15 (17.4%)
other	22 (25.6%)	33 (38.4%)	24 (27.9%)	7 (8.1%)

Regarding the questions about the areas in which respondents actually were looking for help the answers were balanced and proportionate, it was usually about a third of the respondents. 30-40% of the respondents probably were looking for help in the area getting ready for my future, learning about opportunities, developing work-related skills and knowing how to keep a job and stay-up-to-date. Regarding to other areas , 30-38% of the respondents replied "don't know'".



EASY - questionnaire - WANTS and NEEDS





Základní údaje

Doba trvání

Název výzkumu	EASY - questionnaire - WANTS and NEEDS
Autor	Alexandra Florková
azyk dotazníku	Čeština
Veřejná adresa dotazníku	http://www.survio.com/survey/d/Y9S9H9J9Y8E6R5X1U
První odpověď	17. 01. 2016
Poslední odpověď	25. 01. 2016



9 dnů



Statistika respondentů

140

Počet

návštěv

86

Počet

dokončených

6

Počet

nedokončených

47

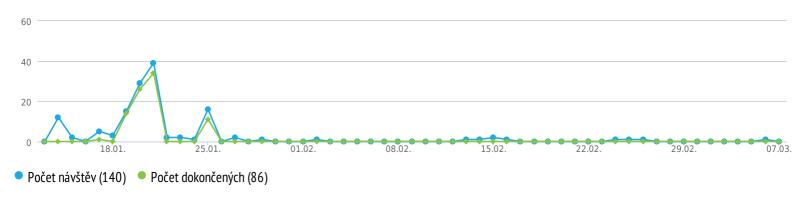
+ / Pouze

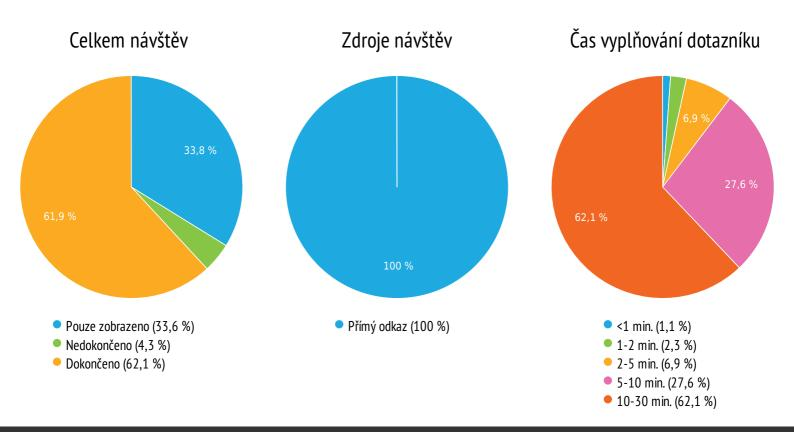
zobrazení

61,4 %

Celková úspěšnost vyplnění dotazníku

Historie návštěv (17. 01. 2016 - 25. 01. 2016)



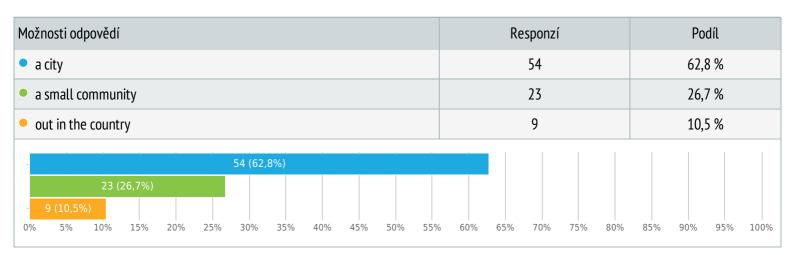




Výsledky

You live in:

Výběr z možností, zodpovězeno 86x, nezodpovězeno 0x



Your age is:

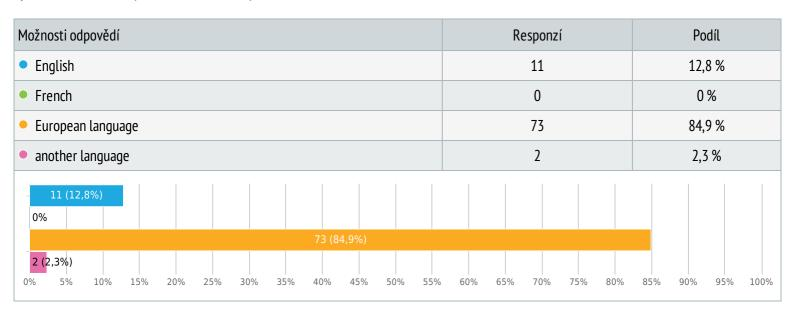
Výběr z možností, zodpovězeno 86x, nezodpovězeno 0x

Možnosti odpovědí	Responzí	Podíl
• under 15	0	0 %
• 15-17	54	62,8 %
• 18-20	32	37,2 %
• 21-24	0	0 %
• 25-30	0	0 %
0%		
54 (62,8%)		
32 (37,2%)		
0%		
0% 5% 10% 15% 20% 25% 30% 35% 40% 45% 50%	55% 60% 65% 70% 75% 80%	% 85% 90% 95% 100%



Your first language is:

Výběr z možností, zodpovězeno 86x, nezodpovězeno 0x



You are:

Výběr z možností, zodpovězeno 86x, nezodpovězeno 0x

Možn	osti od	povědí											Respo	nzí				Pod	íl	
• female							32						37,2 %							
• male						54					62,8 %									
-			32 (37,2%)																
-						54 (62,	8%)													
0%	5%	10%	15%	20%	25%	30%	35%	40%	45%	50%	55%	60%	65%	70%	75%	80%	85%	90%	95%	100%



You have completed: (circle any that apply)

Výběr z možností, více možných, zodpovězeno 86x, nezodpovězeno 0x

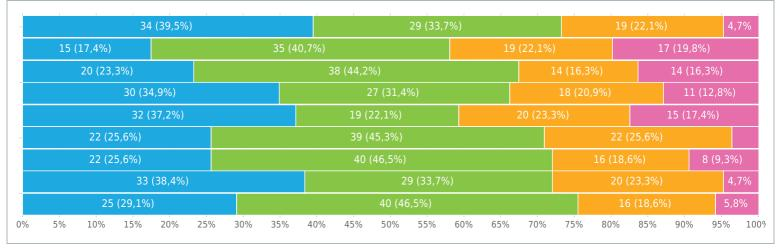
Možnosti odpovědí	Responzí	Podíl	
some high school	27	31,4 %	
• high school diploma	4	4,7 %	
some college	1	1,2 %	
ompleted college	2	2,3 %	
some university	1	1,2 %	
completed university	3	3,5 %	
certificate or diploma from another institution	2	2,3 %	
on the job training	7	8,1 %	
• other	50	58,1 %	
Jiná	0	0 %	
27 (31,4%) 4 (4,7%) 1 (1,2%) 2 (2,3%) 1 (1,2%) 3 (3,5%) 2 (2,3%) 7 (8,1%) 50 (58,1%)			



What are the biggest barriers you face in achieving your career goals?

Matice výběru z možností, zodpovězeno 86x, nezodpovězeno 0x

Odpověď	• 1	• 2	• 3	• 4
can't decide what I want to do	34 (39,5 %)	29 (33,7 %)	19 (22,1 %)	4 (4,7 %)
don't have the necessary education	15 (17,4 %)	35 (40,7 %)	19 (22,1 %)	17 (19,8 %)
don't know what skills the employers want	20 (23,3 %)	38 (44,2 %)	14 (16,3 %)	14 (16,3 %)
don't know what my skills are	30 (34,9 %)	27 (31,4 %)	18 (20,9 %)	11 (12,8 %)
don't know where to look for work	32 (37,2 %)	19 (22,1 %)	20 (23,3 %)	15 (17,4 %)
can't get hired	22 (25,6 %)	39 (45,3 %)	22 (25,6 %)	3 (3,5 %)
don't have résumé and interview skills	22 (25,6 %)	40 (46,5 %)	16 (18,6 %)	8 (9,3 %)
can't seem to keep a job	33 (38,4 %)	29 (33,7 %)	20 (23,3 %)	4 (4,7 %)
other	25 (29,1 %)	40 (46,5 %)	16 (18,6 %)	5 (5,8 %)



Sem vepište text své otázky...

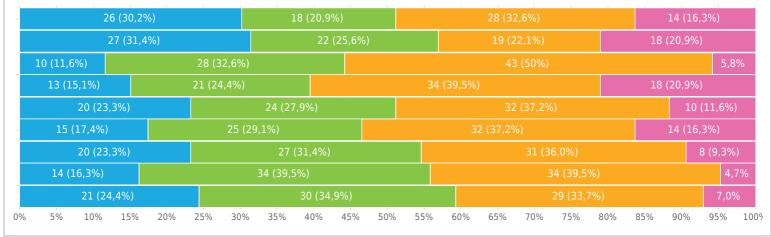
Matice výběru z možností, zodpovězeno 0x, nezodpovězeno 86x



In what areas do you feel you need the most support?

Matice výběru z možností, zodpovězeno 86x, nezodpovězeno 0x

Odpověď	• 1	• 2	• 3	• 4
getting ready for my future (e.g. basic preparation for work, being motivated, work ethic)	26	18	28	14
	(30,2 %)	(20,9 %)	(32,6 %)	(16,3 %)
knowing myself (e.g. my interests, values, aptitudes, characteristics)	27	22	19	18
	(31,4 %)	(25,6 %)	(22,1 %)	(20,9 %)
learning about opportunities (e.g. knowing about different occupations, industries, employers)	10 (11,6 %)	28 (32,6 %)	43 (50 %)	5 (5,8 %)
developing work-related skills (e.g. general work skills)	13	21	34	18
	(15,1 %)	(24,4 %)	(39,5 %)	(20,9 %)
learning to make decisions, make plans, and act on them	20	24	32	10
	(23,3 %)	(27,9 %)	(37,2 %)	(11,6 %)
searching for work (e.g. résumés, interviews)	15	25	32	14
	(17,4 %)	(29,1 %)	(37,2 %)	(16,3 %)
balancing life and work (e.g. managing work, health, family, friends, leisure)	20 (23,3 %)	27 (31,4 %)	31 (36,0 %)	8 (9,3 %)
knowing how to keep a job and stay-up-to-date	14 (16,3 %)	34 (39,5 %)	34 (39,5 %)	4 (4,7 %)
other	21 (24,4 %)	30 (34,9 %)	29 (33,7 %)	6 (7,0 %)





In what areas have you actually sought help?

Matice výběru z možností, zodpovězeno 86x, nezodpovězeno 0x

Odpověď	• 1	• 2	• 3	• 4
getting ready for my future (e.g. basic preparation for work, being motivated, work ethic)	18	19	33	16
	(20,9 %)	(22,1 %)	(38,4 %)	(18,6 %)
knowing myself (e.g. my interests, values, aptitudes, characteristics)	16	28	22	20
	(18,6 %)	(32,6 %)	(25,6 %)	(23,3 %)
learning about opportunities (e.g. knowing about different occupations, industries, employers)	15 (17,4 %)	29 (33,7 %)	35 (40,7 %)	7 (8,1 %)
developing work-related skills (e.g. general work skills)	14	24	35	13
	(16,3 %)	(27,9 %)	(40,7 %)	(15,1 %)
learning to make decisions, make plans, and act on them	14	28	27	17
	(16,3 %)	(32,6 %)	(31,4 %)	(19,8 %)
searching for work (e.g. résumés, interviews)	17	27	25	17
	(19,8 %)	(31,4 %)	(29,1 %)	(19,8 %)
balancing life and work (e.g. managing work, health, family, friends, leisure)	18	29	27	12
	(20,9 %)	(33,7 %)	(31,4 %)	(14,0 %)
knowing how to keep a job and stay-up-to-date	17	27	27	15
	(19,8 %)	(31,4 %)	(31,4 %)	(17,4 %)
other	22 (25,6 %)	33 (38,4 %)	24 (27,9 %)	7 (8,1 %)

18 (20,9%)		19 (22	,1%)			33 (38,4%)							16 (18,6%)			
16 (18,6%)	28 (32,6%)					22 (25,6%)						20 (23,3%)				
15 (17,4%)	15 (17,4%)									35 (40,	7%)				7 (8,1	%)
14 (16,3%)	24 (27,9%	%)			35 (40,7%)						13 (15,1%)					
14 (16,3%)	28 (32	2,6%)			27 (31,4%)						17 (19,8%)					
17 (19,8%)	17 (19,8%)					25 (29,1%)						17 (19,8%)				
18 (20,9%)	18 (20,9%)			,7%)						7 (31,49			12 (14,0%)			
17 (19,8%)	27 (31,4%)					27 (31,4%)						15 (17,4%)				
22 (25,6%)				33	(38,4%)	3,4%) 24 (2			7,9%)			7 (8,1	%)			
0% 5% 10% 15%	20%	25% 30%	35%	40%	45%	50%	55%	60%	65%	70%	75%	80%	85%	90%	95%	100



Nastavení dotazníku

Otázek na stránku	Všechny
Povolit odeslat vícekrát?	✓
Povolit návrat k předchozím otázkám?	✓
Zobrazovat čísla otázek?	
Náhodné pořadí otázek?	
Zobrazit ukazatel postupu?	✓
Upozorňovat na odeslání dotazníku?	
Ochrana heslem?	
IP omezení?	



ERASMUS +

Příloha: dotazník

EASY - questionnaire - WANTS and NEEDS

Entrepreneurial And Skilful Youth (EASY)
You live in:
\bigcirc a city
O a small community
O out in the country
Your age is:
O under 15
O 15-17
O 18-20
O 21-24
O 25-30
Your first language is:
○ English
○ French
European language
O another language
You are:
○ female
\bigcirc male



You have completed: (circle any that apply)							
some high school							
☐ high school diploma							
some college							
completed college							
☐ some university							
completed university							
certificate or diploma from another institution							
☐ on the job training☐ other							
☐ Jiná							
What are the biggest barriers you face in ac	hieving vo	ur career go	als?				
Nápověda k otázce: <i>0 = definitely not 1 = probably not 2 = don't know 3 =</i>		_					
	, ,	,		4	2	7	4
				1	2	3	4
can't decide what I want to do				<u> </u>	0	0	0
don't have the necessary education				0	0	0	0
don't know what skills the employers want				0	\circ	\circ	0
don't know what my skills are				0	0	0	0
don't know where to look for work				0	0	0	0
can't get hired				0	0	0	0
don't have résumé and interview skills				0	0	0	0
can't seem to keep a job				0	0	0	0
other				0	0	0	0
Sem vepište text své otázky							
	1	2	3	4		5	<u> </u>
Odpověď 1	0	0	0	0)
Odpověď 2	0	0	0	0			
Odpověď 3	0	0	0	0)





In what areas do you feel you need the most support?

Nápověda k otázce: 0 = definitely not 1 = probably not 2 = don't know 3 = probably 4 = definitely

	1 2 3 4
getting ready for my future (e.g. basic preparation for work, being motivated, work ethic)	0000
knowing myself (e.g. my interests, values, aptitudes, characteristics)	0000
learning about opportunities (e.g. knowing about different occupations, industries, employers)	0000
developing work-related skills (e.g. general work skills)	0000
learning to make decisions, make plans, and act on them	0000
searching for work (e.g. résumés, interviews)	0000
balancing life and work (e.g. managing work, health, family, friends, leisure)	0000
knowing how to keep a job and stay-up-to-date	0000
other	0000
In what areas have you actually sought help? Nápověda k otázce: 0 = not at all 1 = not very much 2 = some 3 = quite a bit 4 = a lot	1 2 3 4
	1 2 3 4
getting ready for my future (e.g. basic preparation for work, being motivated, work ethic)	
knowing myself (e.g. my interests, values, aptitudes, characteristics)	0000
learning about opportunities (e.g. knowing about different occupations, industries, employers)	0000
developing work-related skills (e.g. general work skills)	0000
learning to make decisions, make plans, and act on them	0000
searching for work (e.g. résumés, interviews)	0000
balancing life and work (e.g. managing work, health, family, friends, leisure)	0000
knowing how to keep a job and stay-up-to-date	0000
other	0000